
# **MODEL T6A-B** 120 X 200 CM

ES



## **CUTAWAY**



## FIBERGLASS ENCLOSURE

- Overall L x W x H : 2105x1300x1430mm
- Enclosure : Composite Honeycomb Sandwich Panels
- Base : Concrete covered with Polyester
- Removable Hinged Doors (External Safety Lock on two Doors)
- Removable Roof and Corners
- Four Lifting Eye Bolts
- Openings through the Base and Central Gutter for Electric Cables
- Large Groutable Opening in the Base for Pipes and Plumbing Accessories
- Ground Anchoring Provisions in the Base, for M20 Anchor Stems
- Forced Air Ventilation System
- External Gelcoat, Grey Colour RAL 7047
- Total Weight : approx. 2000 kg
- Options :
- Soundproof Insulation
- Brick or Stone Facings on the Doors and Corners



GORMAN-RUPP EUROPE gresales@gormanruppeurope.com

## SELF PRIMING PUMP T6A-B



#### Quantity: 1

Size: 6"x6" DN150 DIN Flanges Maximum Capacity: 320 m<sup>3</sup>/h Maximum Head: 32 mWC Maximum Self Priming Lift: -7,6 m Maximum Solids: 76 mm Model available in Different Mater

**Model available in Different Materials:** T6A3S-B /FM, T6A60S-B /FM, T6A61S-B /FM, T6A71S-B /FM and T6A65S-B /FM. Refer to The Gorman-Rupp Specification sheet for details on the available pumps.

#### **DRIVING SYSTEM**

V-belt Transmission: 1 x IEC Electrical Motor, IP55, 50 Hz, Efficiency Class IE2 Safety Transmission Guard

#### PUMP EQUIPMENT

- 1 x Air Release Valve Gorman-Rupp GRP 33-07 with Isolation Ball Valve and Transparent Hose
- 1 x Pump Casing High Temperature Shutdown Kit
- 1 x Suction and Discharge Pressure Gauge, mounted on a Non-Vibrating Support
- 1 x Pump Casing Drainage System, with Isolation Ball Valve and Transparent Hose

#### PIPINGS AND PIPING ACCESSORIES

> All Flanges are DIN PN10

- 1 x Suction Pipe in Stainless Steel 304, DN150 Flanged
- 1 x Common Discharge Pipe in Stainless Steel 304 ended by an Expansion Joint, DN150 Flanged
- 1 x Non-Return Valve, DN150 Flanged
- 1 x Eccentric Plug Valve, DN150 Flanged
- 1 x Access Cover on the Discharge Pipe, DN50 Flanged
- 1 x By-Pass Pipe in Stainless Steel 304 on the Discharge Pipe with Eccentric Plug Valve, DN50 Flanged

#### **OTHER INTERNAL EQUIPMENT**


- 1 x Electrical Heating Element 750W / 1x230V with Adjustable Thermostat
- 1 x Extraction Fan (325m<sup>3</sup>/h)
- 1 x Electrical Plug CEE 2P+T 230V 16A
- 1 x Internal Lighting

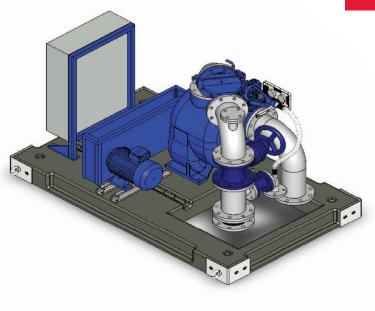
#### ELECTRICAL BOX WITH AUTOMATIC LEVEL CONTROL (AVAILABLE AS AN OPTION)



GORMAN-RUPP EUROPE gresales@gormanruppeurope.com

ES









GORMAN-RUPP EUROPE gresales@gormanruppeurope.com

